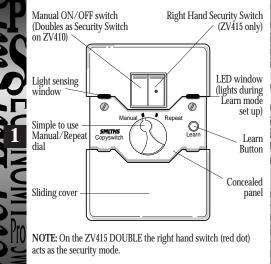
COPYSWITCH SECURITY LIGHT SWITCH

Cat No. ZV410 (Single) ZV415 (Double)



I N S P

Z G



Copyswitch is a security light switch which remembers your ON/OFF switching patterns over 24 hours. Copyswitch will then repeat the switchings everyday until changed. Copyswitch also acts as a normal ON/OFF switch.

For Normal ON/OFF Use

Slide the front cover down and position setting Figure 1 dial in manual position. Slide cover back up. ZV410 Switch open

Copyswitch can now be used as as a normal light switch.

For Security Use Slide the front cover down and

position setting dial in MANUAL position. Press the LEARN button - the LED indicator in the righthand window will start flashing and will continue to flash during the

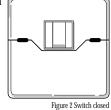
next 24 hours (figure 1).



This shows the Copyswitch is in the learning condition. Slide the cover back up. Now start programming your switch by simply switching ON or OFF as in normal use

(figure 2) (for the ZV415 double Copyswitch use the red dot

switch).



During this learn period the Copyswitch will behave exactly

like a standard lightswitch but will remember the switching times you have programmed. Up to 9 ON/OFF switchings can be stored. Any subsequent switchings will be ignored. REMEMBER THE LEARNING PERIOD IS 24 HOURS.

Once the learning period is over the LED indicator will stop flashing signifying it is ready for repeat operation. The LED now indicates when the light would be on if Copyswitch was set in repeat mode. Prior to using repeat, make sure the dial is in the MANUAL position.

If the light does not turn on then turn it on by operating the lightswitch (ZV415 - use the red dot switch). THE LIGHT MUST BE ON IN MANUAL BEFORE GOING TO REPEAT. Now turn the dial to **REPEAT** (figure 3). Copyswitch will now replay the ON/OFF switchings you have

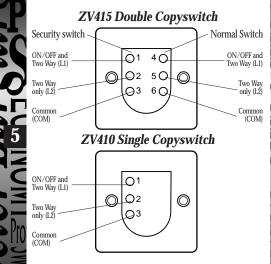
programmed everyday until reset to the manual position or switched off by the lightswitch.



If you wish to reprogramme your ON/OFF Figure 3 Switch set to repeat mode times simply press the LEARN button and start again.

To Reset For Normal ON/OFF Use

Slide the front cover down and re-set the setting dial to Manual operation - light will turn on. Switch off at the switch (ZV415 - use red dot switch). Copyswitch can now be used as a normal switch.



Important

If a lightbulb blows either in a single light or multi-light arrangement, Copyswitch will automatically clear its set programme. Simply replace the bulb, press the Learn button and reprogramme as required.

Copyswitch will need reprogramming throughout the year to

cover the varying seasonal dusk/dawn times. Once installed a slight warming on top of the unit can be felt. This is normal and will not effect the performance of the switch.

Specifications

Operating Temperature: 0 - 40°C Minimum Lamp Size: 40 watts Maximum Lamp Size: 200 watts

Conforms to Directive: 73/23/EEC

Not designed for fluorescent lighting and low energy lamps.

Not to be used in conjunction with a lamp dimmer in 2 way switching.

The ZV415 double security switch will replace any conventional double or two way switch. For single switches use ZV410 only.