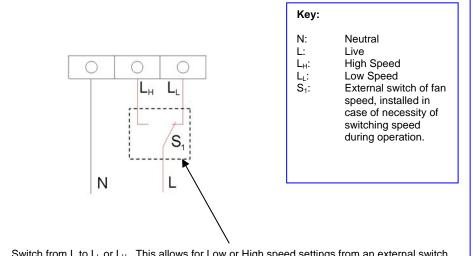



## **Wiring Diagram** AV100, AV125 and AV150



## Wiring Diagram AV100T, AV125T and AV150T



Switch from L to  $L_L$  or  $L_H$ . This allows for Low or High speed settings from an external switch.

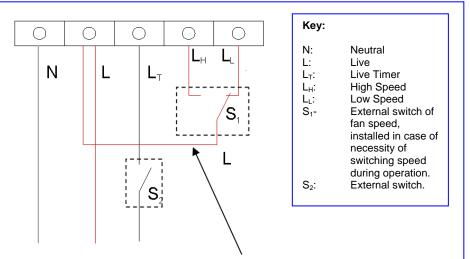


Wiring Photograph: High Speed




Wiring Photograph: Low Speed





Loop from L to L<sub>L</sub> or L<sub>H</sub>. This allows for Low or High speed settings and Timer to run.



Wiring Photograph: Timer + High Speed



Wiring Photograph: Timer + Low Speed



Important Note: Fan delay on activation.

Certificate No FM00152 BS EN ISO 9801:2008