


Combined security camera floodlight system



GuardCam

## Lights, camera, action!

On approach GuardCam will...

Detect the intruder
Floodlight the area
Initiate a video recording
Deliver an audible warning

electronics line uk

www.espuk.com

# GuardCam

Combined security camera floodlight system

50



#### Eco friendly Grade C 230w halogen lamp

GuardCam is supplied with a low energy Grade C halogen lamp offering an equivalent to older Grade D lamps with lower running costs.

GuardCam's integral camera

offers clear image recording in video or still frame format.

Night images retain colour and

clarity due to automatic halogen

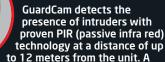
directly to 2Gb SD card

**Built in DVR records** 

**High resolution** 

digital camera

#### PIR motion detector with integral photocell



photocell is employed to ensure activation is restricted to day or night operation at the users discretion.



PIR sensitivity and time control

GuardCam's PIR can be adjusted to provide the best coverage whilst avoiding false triggers from passing traffic, animals etc. The time

control adjusts how long the halogen light will remain activated after the first trigger.

#### Audible alert speaker with choice of 3 warnings

GuardCam has the option to deliver one of three messages upon activation "Warning you are trespassing", "Warning you are being captured on video" and finally a

barking dog. There's also the option to have no voice alert.



Mode selection allows the user to choose the most suitable combination of GuardCam's functions. Light plus video at night, sound plus video in the day etc.

#### Secure waterproof recording control panel

The important SD card and time date controls are secured behind a waterproof door only opened with the supplied allen key.



GuardCam is a complete all-in-one PIR floodlight, camera, speaker and DVR system.

45°

Simply connect to mains power, fix to wall, set the time and date and switch on!



Time and date setting

A simple set up procedure will allow you to input the exact year, month, day and time that will remain within GuardCam ready to be applied to all recordings. In the event of mains power failure internal back up batteries ensure the settings are not lost.



#### Easy replay on Windows Media Player


GuardCam comes complete with an SD to USB converter. Simply remove the SD card from GuardCam insert into the converter and plug into your PC's USB port. The recorded images

can then be launched and stored using Windows Media Plaver.





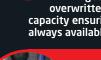
45°













### capacity ensuring recent events are always available.

### GuardCam Technical Specification GuardCam comes complete with:

100-240VAC
1.33amp
0.005amp
230w eqv to 300W
Grade C
160 deg
10metres
Automatic
Automatic
Automatic
FAT
J-Peg AVI
IP44
180 x 190 x 315mm
1.206KG



2Gb SD card SD card reader
Fixing screws
Allen key
230w Grade C halogen lamp
User Manual
3 x AAA batteries



www.espuk.com