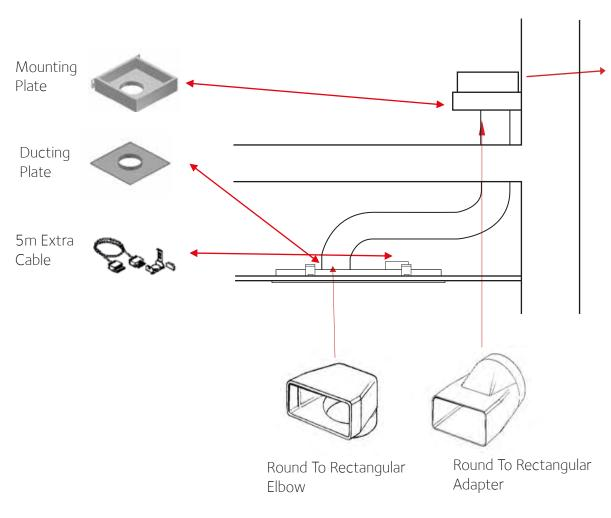


Remote Motor Kit For LA-Anzi Ceiling Hood



Mounting Instructions For Use With Removable Motor Kit:

The Anzi Ceiling hood has the option to allow you to install the motor seperattely away from the actual hood, the motor can be placed into a loft space or ceiling void at a maximum of 6m away. We highly recommend using 6" ducting (6" round ducting – 180x95 rectangular equivalent)

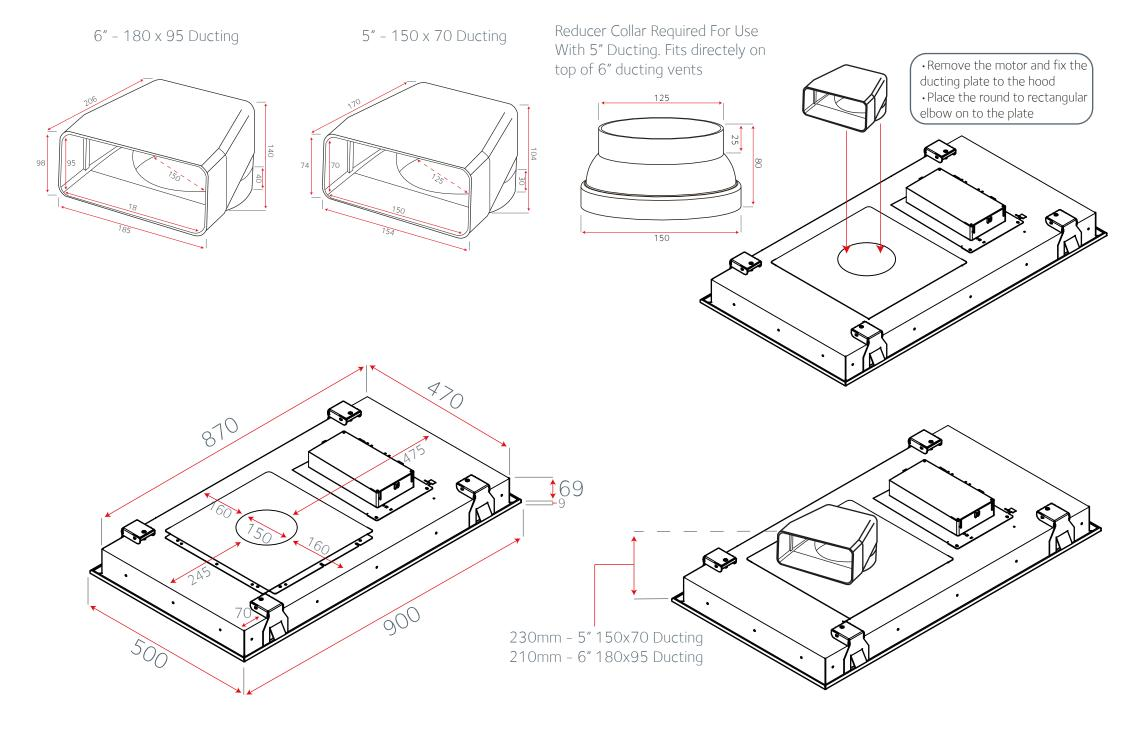
Please note that the motor on this unit is an internal motor and cannot be used outside. It must be in a dry space away from moisture.

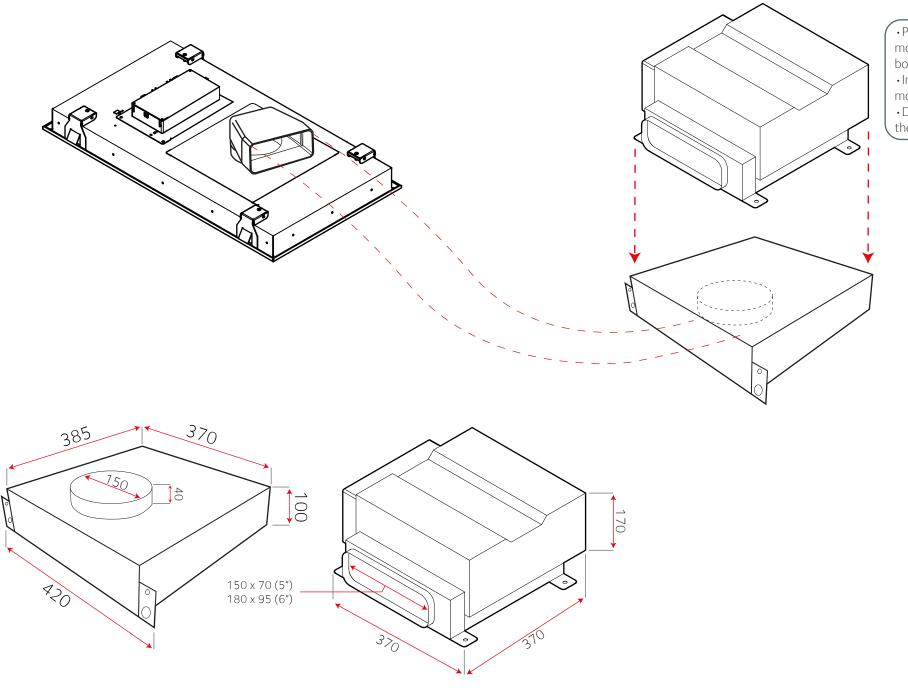
You will need this extra kit with this ceiling hood if you are installing the motor away from the hood

The Motor is supplied with your ceiling hood, this kit is for the following equipment:

- •1x Mounting Plate
- •1x Ducting Plate
- •1x 5m Extra Cable
- •1x Round to Rectangular Elbow
- •1x Round To Rectangular Adapter

Please check your ducitng with your installer as you might not need to use any ducting adapters. They are in the kit to make it easier for you to connect ducting to the mounting and ducting plates





- Place the motor on top of the mounting plate/remote motor box.
- Install your motor and remote motor box
- Duct between your hood and the remote motor box

