
## **BATHROOM EXTRACT FANS** SILENT-100 Series





Range of axial extractors with airflow rates of approx. 95 m³/h, for connection to 100 mm diameter circular ducting.

Motor mounted on silent-elastic-blocks which absorb the vibrations and allow offering very low noise level. All the fans are manufactured from injection moulded plastic, fitted with automatic shutter and single phase 230V-50Hz, class B low consumption motor equipped with thermal overload protection. All the fans are class II insulation, IP45 rated and suitable to operate with air temperature up to 40°C.



Low noise!



## **Energy efficient!**

Water protected!

SILVER versions The SILENT-100 CZ and CRZ can be supplied with an aesthetical silver front grille.

### **Back draft shutter**

D BALENT 100




To prevent air entry and limit heat leakage when the extractor is not operating. It opens due to the pressure of the air

Silent-blocks



Motor mounted on "Silent-elastic-block" to prevent vibration and noise transmission

### **Quiet operation**



SILENT-100

In usual extract fans the vibrations are transmitted to the surrounding areas while in SILENT extractor fans the vibrations are absorbed by the Silent Blocks

# Usual extractor

828

	cz	CRZ	CRIZ	CHZ	CHZ VISUAL	CDZ	CZ 12V	CZ SILVER	CRZ SILVER	CHZ SILVER	CZ SILVER 12V
Pilot light	•	•	•	•	•	٠	•			•	•
Backdraft shutter	•	•	•	•	•	٠	•	•	•	•	•
Adjustable Run-On-Timer (1-30 min)		•		•	•	٠	*		•	•	*
Automatic timer			•								
Adjustable humidistat				•	•					•	
Detector movement						•					
Ball bearings	•	•	•	•	•	٠	•	•	•	•	•
Silver colour								•	•	•	•

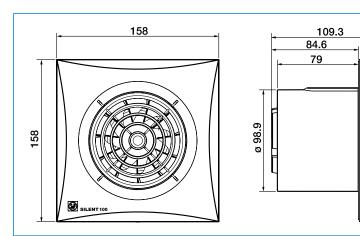
\* Using CT-12/14R transformer

### Technical characteristics

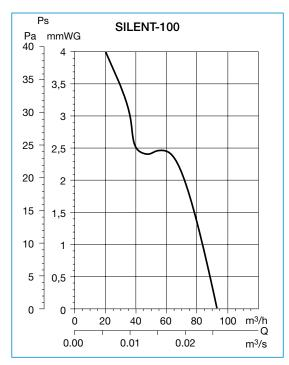
Model	Speed	Abs. power at free discharge	Voltage (V) 50 Hz	Sound pressure level*	Airflow at free discharge	Insulation/ IP	Ø duct	Weight
	(r.p.m.)	(W)		(dB(A))	(m³/h)		(mm)	(kg)
SILENT-100	2400	8	230	26,5	95	II / IP45	100	0,57
SILENT-100 12V	2320	13	12	26,5	95		100	0,57

\* Sound pressure level measured at 3 m at free air conditions.

### Dimensions (mm)



### Performance curve



SILENT-100

### Accessories



**GSA-100** Flexible aluminium ducting



**GRA-70** Aluminium exterior grille



CX-80/125 Worm drive ducting clip



**PER-100W** Back draft shutter



WALL KIT Fixed shutter and



telescopic duct (200 to 420 m)



# SILENT-100 models with special functions



SILENT-100

# SILENT-100 CZ 12V White color version

SILENT-100 CZ SILVER 12V Version with a silver color front grille






Model SELV (Safety Extra Low Voltage). Specially designed to operate within the shower or bath volume with total safety. They are rated 12V, Class III and IP57.

SILENT-100 12V must be wired to a safety isolating transformer CT-12/14 which must be located out of the reach of the water spray or person using a bath or shower. The transformer is IP21, class II insulation and protected by fuse. Also available, Transformer CT12/14 R, supplied with adjustable run-on-timer between 1 to 30 minutes.

KIT SILENT-100 CZ 12V + CT Kit integrated by an extractor SILENT-100 CZ 12V and a safety isolating transformer CT-12/14.



Model provided with a PIR (passive infra-red) detector. The unit starts automatically when a movement is detected within a maximum distance of 4 meters from the fan. They are also fitted with an adjustable "run on" timer, from 1 to 30 minutes, to allow the fan continues operating after the initiation of the movement detection.



SILENT-100 CDZ



SILENT-100 CHZ VISUAL

Models provided with an electronic humidistat which can be adjusted to 60, 70, 80 or 90% HR using a key situated on the front grille. Four luminous indicators show the desired level of humidity. The extractor operates automatically when the humidity level in the room is higher than the set level. The extractor will stop automatically when the humidity drops below the selected level and after the selected period set on the adjustable timer (1 and 30 minutes).



## BATHROOM EXTRACT FANS SILENT-100 ECOWATT Series



Range of axial extractors with airflow rates of approx. 95 m<sup>3</sup>/h, **high-performance**, **low-consumption** Brushless motors, for connection to 100 mm diameter circular ducting.

Motor mounted on **silent-elastic-blocks** which absorb the vibrations and allow offering very low noise level. All the fans are manufactured from injection moulded plastic, fitted with automatic shutter and single phase 230V-50/60Hz, low consumption motor equipped with thermal overload protection. All the fans are class II insulation, IP45 rated and suitable to operate with air temperature up to 40°C.

With consumption of only 5W, the SILENT ECOWATT series extractors are especially recommended toilets, bathrooms and installations where the extractor will require long working hours resulting in a considerable reduction in energy costs.



SILENT-100 ECOWAT



M/w~



BILENT 100


Back draft shutter



To prevent air entry and limit heat leakage when the extractor is not operating. It opens due to the pressure of the air Silent-blocks



Motor mounted on **"Silent-elastic-block"** to prevent vibration and noise transmission Quiet operation



 SILENT-100 ECOWATT
 Usual extractor

 In usual extract fans the vibrations are transmitted to the surrounding areas while in SILENT extractor fans the vibrations are absorbed by the Silent Blocks



**Energy efficient!** 



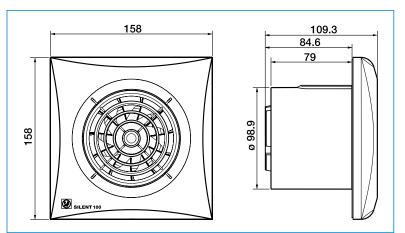
	CZ	CRZ	СНΖ	CDZ	CZ SILVER	CRZ SILVER	CHZ SILVER	CDZ SILVER
DC motor	•	•	•	•	•	•	•	•
Pilot light	•	•	•	•	•	•	•	•
Backdraft shutter	•	•	•	•	•	•	•	•
Adjustable Run-On-Timer		•	•	•		•	•	•
Adjustable humidistat			•				•	
Detector movement				•				•
Silver colour					•	•	•	•

### **Technical characteristics**

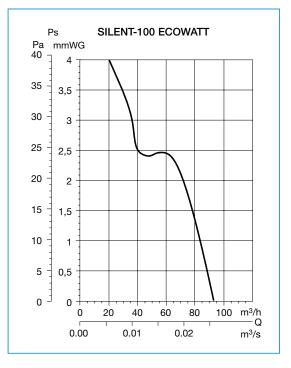
Model	Speed (r.p.m.)	Abs. power at free discharge (W)	Voltage (V) 50 Hz	Sound pressure level* (dB(A))	Airflow at free discharge (m <sup>3</sup> /h)	Insulation/ IP	Ø duct (mm)	Weight (Kg)
SILENT-100 ECOWATT	2100	5	230	26,5	95	II / IP45	100	0,57

\* Sound pressure level measured at 3 m at free air conditions.

### **Dimensions (mm)**



#### **Performance curve**



#### Accessories



Flexible aluminium ducting



GSA-100

Worm drive ducting

CX-80/125

clip



**GRA-70** Aluminium exterior grille

**PER-100W** Back draft shutter



Fixed shutter and telescopic duct (200 to 420 m)

WINDOW KIT



832

### **BATHROOM EXTRACT FANS** SILENT-200 Series







Range of axial extractors with airflow rates of approx. 180 m³/h, for connection to 120 mm diameter circular ducting.

Motor mounted on silent-elastic-blocks which absorb the vibrations and allow offering very low noise level. All the fans are manufactured from injection moulded plastic, fitted with automatic shutter and single phase 230V-50Hz, class B low consumption motor equipped with thermal overload protection. All the fans are class II insulation, IP45 rated and suitable to operate with air temperature up to 40°C.

The SILENT-200 CZ and CRZ can be supplied with an aesthetical silver front grille.





The SILVER versions are supplied with an aesthetical silver front grille.

**Quiet operation** 



### In usual extract fans the vibrations are transmitted to the surrounding areas while in SILENT extractor fans the vibrations are absorbed by the Silent Blocks

### Back draft shutter



To prevent air entry and limit heat leakage when the extractor is not operating. It opens due to the pressure of the air

### Silent-blocks



Motor mounted on "Silent-elastic-block" to prevent vibration and noise transmission



SILENT-200 **Usual extractor** 



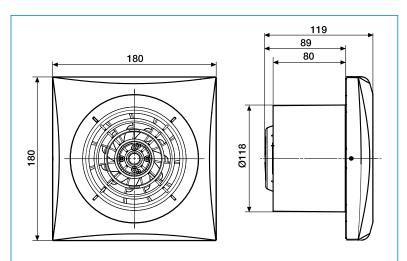
	CZ	CRZ	CHZ	CZ SILVER	CRZ SILVER	CHZ SILVER
Pilot light	•	•	•	•	•	•
Backdraft shutter	•	•	•	•	•	•
Adjustable Run-On-Timer (1-30min)		•	•		•	•
Adjustable humidistat			•			•
Ball bearings	•	•	•	•	•	•
Silver colour				•	•	•

### Technical characteristics

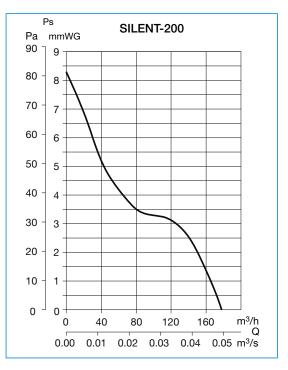
Model	Speed (r.p.m.)	Abs. power at free discharge (W)	Voltage (V) 50 Hz	Sound pressure level* (dB(A))	Airflow at free discharge (m <sup>3</sup> /h)	Insulation / IP	Ø duct (mm)	Weight (kg)
SILENT-200	2350	16	230	33	180	II / IP45	120	0.77

\* Sound pressure level measured at 3 m at free air conditions.

### Dimensions (mm)



### Performance curve



### Accessories



GRA-150 Aluminium exterior grille

**PER-125W** Back draft shutter

## **AXIAL EXTRACT FANS** SILENT-300 and SILENT-300 PLUS Series





IP45

Range of axial extractors with airflow rates of approx. 280 m³/h, for connection to 150 mm diameter circular ducting.

Motor mounted on silent-elastic-blocks (SILENT-300) which absorb the vibrations and allow offering very low noise level. All the fans are manufactured from injection moulded plastic, fitted with automatic shutter and single phase 230V-50Hz, class B low consumption motor equipped with thermal overload protection. All the fans are class II insulation, IP45 rated and suitable to operate with air temperature up to 40°C.


The SILENT-300 CZ and CRZ can be supplied with an aesthetical silver front grille.





The SILVER versions are supplied with an aesthetical silver front grille.

**Quiet operation** 



#### SILENT-300 **Usual extractor** In usual extract fans the vibrations are transmitted to the surrounding areas while in SILENT extractor fans the vibrations are absorbed by the Silent Blocks

**Back draft shutter** 




To prevent air entry and limit heat leakage when the extractor is not operating. It opens due to the pressure of the air

#### Silent-blocks



Motor mounted on "Silent-elastic-block" to prevent vibration and noise transmission (SILENT-300)





### 835



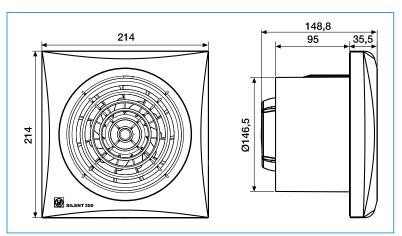
	CZ	CRZ	CHZ	CZ SILVER	CRZ SILVER	CHZ SILVER
Pilot light	•	•	•	•	•	•
Backdraft shutter	•	•	•	•	•	•
Adjustable Run-On-Timer (1-30min)		•	•		•	•
Adjustable humidistat			•			•
Ball bearings	•	•	•	•	•	•
Silver colour				•	•	•

### Technical characteristics

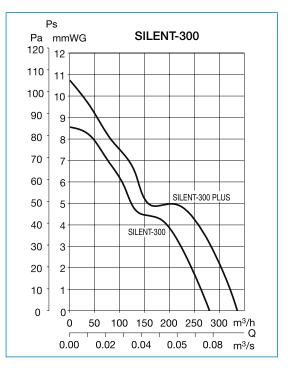
Model	Speed	Abs. power at free discharge	Voltage (V)	Sound pressure level*	Airflow at free discharge	Insulation / IP	Ø duct	Weight
	(r.p.m.)	(W)	50 Hz	(dB(A))	(m³/h)		(mm)	(kg)
SILENT-300	1700	29	230	32	280	II / IP45	150	1,25
SILENT-300 PLUS	2000	21	230	36	320	II / IP45	150	1,65

\* Sound pressure level measured at 3 m at free air conditions.

### Dimensions (mm)



### Performance curve







**GSA-150** Flexible aluminium ducting

**CX-125/215** Worm drive ducting clip





**GRA-150** Aluminium exterior grille

REB Single phase electronic speed controllers

**PER-160W** Back draft shutter