

APAUDH | AUDIO ONLY HANDSET



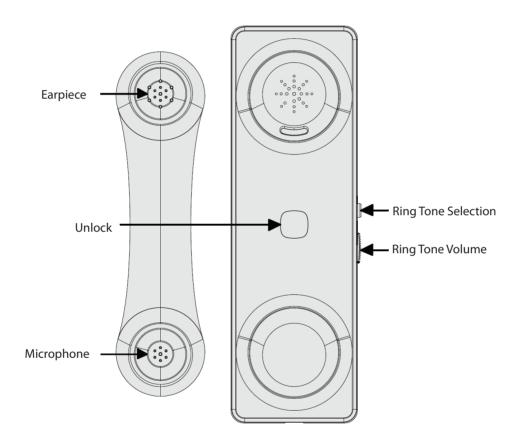
USER MANUAL



www.espuk.com

APAUDH Manual.indd 1 26/04/2017 14:04:32

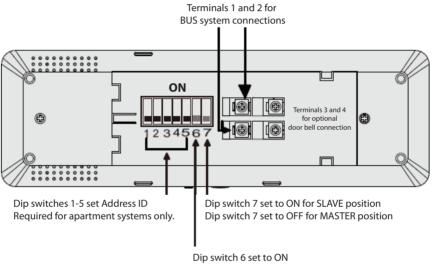
Handset Overview







Handset Overview



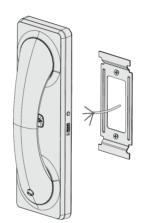
if handset is at the end of the system line





Installation

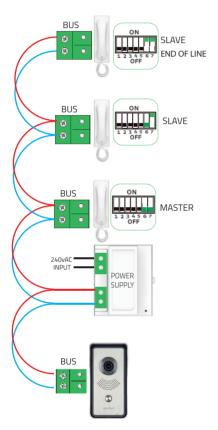









System Connections Example 1

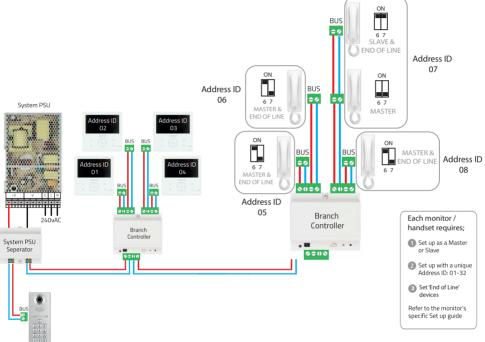






•

System Connections Example2









•

Setting the Address ID for apartment systems



Dip switch settings 1-5	Address ID	Dip switch settings 1-5	Address ID	Dip switch settings 1-5	Address ID
1 2 3 4 5 6 7	01	1 2 3 4 5 6 7	12	1 2 3 4 5 6 7	23
1 2 3 4 5 6 7	02	1234567	13	1 2 3 4 5 6 7	24
1 2 3 4 5 6 7	03	1234567	14	1 2 3 4 5 6 7	25
1 2 3 4 5 6 7	04	1234567	15	1 2 3 4 5 6 7	26
1 2 3 4 5 6 7	05	1 2 3 4 5 6 7	16	1 2 3 4 5 6 7	27
1 2 3 4 5 6 7	06	1 2 3 4 5 6 7	17	1 2 3 4 5 6 7	28
1 2 3 4 5 6 7	07	1 2 3 4 5 6 7	18	1234567	29
1 2 3 4 5 6 7	08	1 2 3 4 5 6 7	19	1234567	30
1234567	09	1 2 3 4 5 6 7	20	1 2 3 4 5 6 7	31
1234567	10	1234567	21	1234567	32
1 2 3 4 5 6 7	11	1234567	22		









Telephone: 01527 51 51 50 Fax: 01527 51 51 43 email: info@espuk.com

E&OE - Errors and omissions excepted. D17

www.espuk.com

APAUDH Manual.indd 8 26/04/2017 14:04:32