
# PUSH WIRE® Connectors for Junction Boxes, Description and Handling **Series 273 and 773**

### Stripped length



Strip solid conductor to 12 mm / 0.47 in.

#### **PUSH WIRE®** connection



Connection: Insert stripped solid conductor fully!



Removal: Hold conductor to be removed and twist alternately left and right while pulling the conduc-

#### Stranded conductors

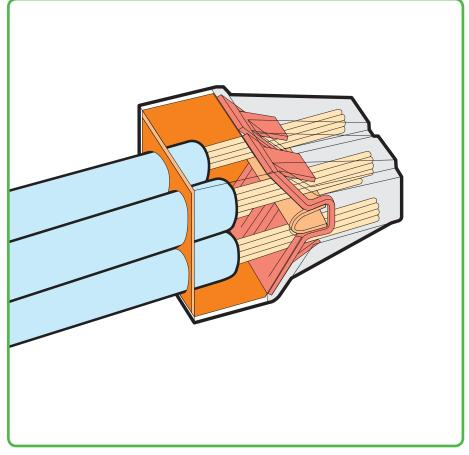


Testing


## **Testing**



Testing



### **Applications**



PUSH WIRE® connectors used in a junction box.

The PUSH WIRE® connection clamps the following copper conductors:



PUSH WIRE® connectors used in a junction box.




Fixing carrier.







stranded



# **PUSH WIRE® Connectors for Junction Boxes** Series 773

2 x 0.75 - 2.5 mm<sup>2</sup> "s" 2 x 1.5 - 2.5 mm<sup>2</sup> "st" 400 V/4 kV/2\* I<sub>N</sub> 24 A

2 x AWG 18 -12 "sol." 2 x AWG 16 -12 "str." 600 V, 20 A **%** 

4 x 0.75 - 2.5 mm<sup>2</sup> "s" 4 x 1.5 - 2.5 mm<sup>2</sup> "st" 400 V/4 kV/2\* I<sub>N</sub> 24 Å

4 x AWG 18 -12 "sol." 4 x AWG 16 -12 "str." 600 V, 20 A 🖼

Mounting carrier for 773 Series PUSH WIRE® **Connectors for Junction Boxes** 

Carrier width 18 mm / 0.71 in

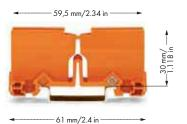
Approvals

Approvals

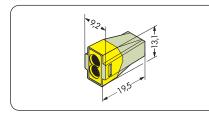
Approvals

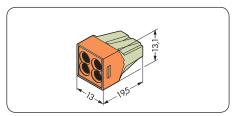






Color Item No. Item No. Item No.	Color Item No. Item No. PU	Color Item No. PU
PUSH WIRE® connector for junction boxes 2,	PUSH WIRE® connector for junction boxes 2,	Mounting carrier,
2-conductor connector, color of housing transparent,	4-conductor connector, color of housing transparent,	orange <b>773-332</b> 50 (5 x 10)
color of cover yellow	color of cover orange	Marker strips,
<b>773-102</b> 500 (10 × 50)	<b>773-104</b> 500 (10 × 50)	plain <b>243-110</b> 1 card





6 x 0.75 - 2.5 mm<sup>2</sup> "s" 6 x 1.5 - 2.5 mm<sup>2</sup> "st" 400 V/4 kV/2\* I<sub>N</sub> 24 A

8 x 0.75 - 2.5 mm<sup>2</sup> "s" 8 x 1.5 - 2.5 mm<sup>2</sup> "st" 400 V/4 kV/2\* I<sub>N</sub> 24 A

3 x 2.5 - 6 mm<sup>2</sup> "s+st"

400 V/4 kV/2\*\*

3 x AWG 14 - 10 "sol.+str."

600 V, 30 A 👊

Approvals

Approvals

Approvals

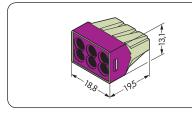
41 A

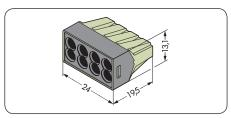


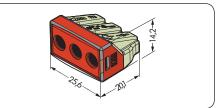


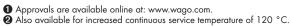


Color	Item No.	PU	Color	Item No.	PU	Color	Item No.	PU
PUSH WIRE® connector for junction boxes 2,			PUSH WIRE® connector for junction boxes 2,		PUSH WIRE® connector for junction boxes,			
6-conductor connector, color of housing transparent,			8-conductor connector, color of housing transparent,		3-conductor connector, color of housing transparent,			
color of cover violet			color of cover dark gray		color of cover red			
	773-106	500 (10 x 50)		773-108	500 (10 x 50)		773-173	500 (10 x 50)









<sup>\*</sup> In grounded (earthed) supply systems For technical explanations and abbreviations, see technical section.